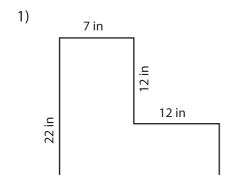
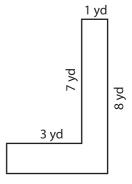
Area of L-Shapes

Sheet 2

Find the area of each shape.



2) 10 ft # 27 # 2

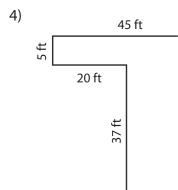


Area = _____



Area = _____

21 in



Area = ____

Gain complete access to the largest collection of worksheets in all subjects!

Members, please log in to download this worksheet.

Not a member?
Please sign up to
gain complete
access.

13 in

Area = _____

7) 17 in

18 ft 14 ft

www.mathworksheets4kids.com

px 8

3 yd

Area = _____

8 in

9 in

Area = _____

Area = _____

12 in