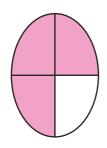
## Part of a Whole

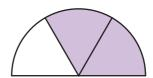
Sheet 1

A) Write what fraction of each shape is shaded.

1)



2)



3)



## **PREVIEW**

ss to the largest

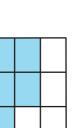
Gain complete access to the largest collection of worksheets in all subjects!



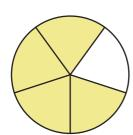


Members, please log in to download this worksheet. Not a member?
Please sign up to
gain complete
access.

www.mathworksheets4kids.com



B) Check the fraction represented by the model.



a)  $\frac{1}{5}$ 

b)  $\frac{4}{7}$ 

c)  $\frac{4}{5}$ 

d)  $\frac{2}{5}$